# Chapter 2

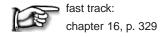
# Go with the flow

Dynamical systems theory includes an extensive body of knowledge about qualitative properties of generic smooth families of vector fields and discrete maps. The theory characterizes structurally stable invariant sets [...] The logic of dynamical systems theory is subtle. The theory abandons the goal of describing the qualitative dynamics of all systems as hopeless and instead restricts its attention to phenomena that are found in selected systems. The subtlety comes in specifying the systems of interest and which dynamical phenomena are to be analyzed.

- John Guckenheimer

(R. Mainieri, P. Cvitanović and E.A. Spiegel)

E DEFINE a dynamical system  $(\mathcal{M}, f)$ , classify its solutions as equilibria, periodic, and aperiodic, refine the 'aperiodic' into wandering and non-wandering sets, decompose the non-wandering into chain-recurrent sets, and illustrate various cases with concrete examples, the Rössler and Lorenz systems.



## 2.1 Dynamical systems

In a dynamical system we observe the world as it evolves with time. We express our observations as numbers and record how they change; given sufficiently detailed information and understanding of the underlying natural laws, we see the future in the present as in a mirror. The motion of the planets against the celestial firmament provides an example. Against the daily motion of the stars from East



section 1.3

**Figure 2.1:** A trajectory traced out by the evolution rule  $f^t$ . Starting from the state space point x, after a time t, the point is at  $f^t(x)$ .



to West, the planets distinguish themselves by moving among the fixed stars. Ancients discovered that by knowing a sequence of planet's positions—latitudes and longitudes—its future position could be predicted.

For the solar system, tracking the latitude and longitude in the celestial sphere suffices to completely specify the planet's apparent motion. All possible values for positions and velocities of the planets form the *phase space* of the system. More generally, a state of a physical system, at a given instant in time, can be represented by a single point in an abstract space called *state space*  $\mathcal{M}$  (mnemonic: curly ' $\mathcal{M}$ ' for a 'manifold'). As the system changes, so does the *representative point* in state space. We refer to the evolution of such points as *dynamics*, and the function  $f^t$  which specifies where the representative point is at time t as the *evolution rule*.

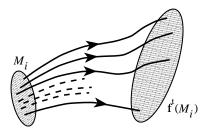
remark 2.1

If there is a definite rule f that tells us how this representative point moves in  $\mathcal{M}$ , the system is said to be deterministic. For a deterministic dynamical system, the evolution rule takes one point of the state space and maps it into exactly one point. However, this is not always possible. For example, knowing the temperature today is not enough to predict the temperature tomorrow; knowing the value of a stock today will not determine its value tomorrow. The state space can be enlarged, in the hope that in a sufficiently large state space it is possible to determine an evolution rule, so we imagine that knowing the state of the atmosphere, measured over many points over the entire planet should be sufficient to determine the temperature tomorrow. Even that is not quite true, and we are less hopeful when it comes to stocks.

For a deterministic system almost every point has a unique future, so trajectories cannot intersect. We say 'almost' because there might exist a set of measure zero (tips of wedges, cusps, etc.) for which a trajectory is not defined. We may think such sets a nuisance, but it is quite the contrary—they will enable us to partition state space, so that the dynamics can be better understood.

chapter 12

Locally, the state space  $\mathcal{M}$  looks like  $\mathbb{R}^d$ , meaning that a dynamical evolution is an initial value problem, with d numbers sufficient to determine what will happen time t later. This local Euclidean structure is described by a 'chart.' Globally, it may be a more complicated manifold such as a torus, a cylinder, or some other smooth geometric object. By manifold we mean a smooth differentiable d-dimensional space which looks like  $\mathbb{R}^d$  only locally, within the tangent space at any given state space point  $x \in \mathcal{M}$ . For example, the state space of an autonomous Hamiltonian system the flow is confined to a constant energy hyper-surface. When we need to stress that the dimension d of  $\mathcal{M}$  is greater than one, we may refer to the point  $x \in \mathcal{M}$  as  $x_i$  where  $i = 1, 2, 3, \ldots, d$ . If the dynamics is described by a set of PDEs (partial differential equations), the state space is the infinite dimensional function space. The evolution rule  $f^t : \mathcal{M} \to \mathcal{M}$  tells us where a point x is in  $\mathcal{M}$ 



**Figure 2.2:** The evolution rule  $f^t$  can be used to map a region  $\mathcal{M}_i$  of the state space into the region  $f^t(\mathcal{M}_i)$ .

after a time interval t.

The pair  $(\mathcal{M}, f)$  constitute a dynamical system.

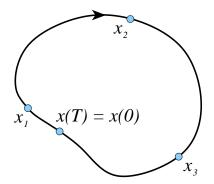
The dynamical systems we will be studying are smooth. This is expressed mathematically by saying that the evolution rule  $f^t$  can be differentiated as many times as needed. Its action on a point x is sometimes indicated by f(x,t) to remind us that f is really a function of two variables: the time and a point in state space. Note that time is relative rather than absolute, so only the time interval is necessary. This follows from the fact that a point in state space completely determines all future evolution, and it is not necessary to know anything else. The time parameter can be a real variable ( $t \in \mathbb{R}$ ), in which case the evolution is called a flow, or an integer ( $t \in \mathbb{Z}$ ), in which case the evolution advances in discrete steps in time, given by iteration of a map. The evolution parameter need not be the physical time; for example, a time-stationary solution of a partial differential equation is parameterized by spatial variables. In such situations one talks of a 'spatial profile' rather than a 'flow'.

Nature provides us with innumerable dynamical systems. They manifest themselves through their trajectories: given an initial point  $x_0$ , the evolution rule traces out a sequence of points  $x(t) = f^t(x_0)$ , the *trajectory* through the point  $x_0 = x(0)$ . A trajectory is parameterized by the time t and thus belongs to  $(f^t(x_0), t) \in \mathcal{M} \times \mathbb{R}$ . By extension, we can also talk of the evolution of a region  $\mathcal{M}_i$  of the state space: just apply  $f^t$  to every point in  $\mathcal{M}_i$  to obtain a new region  $f^t(\mathcal{M}_i)$ , as in figure 2.2.

exercise 2.1

The subset of points  $\mathcal{M}_{x_0} \subset \mathcal{M}$  that belong to the infinite-time trajectory of a given point  $x_0$  is called the *orbit* of  $x_0$ ; we shall talk about forward orbits, backward orbits, periodic orbits, etc.. For a flow, an orbit is a smooth continuous curve; for a map, it is a sequence of points. 'Trajectory' refers to a set of points or a curve segment traced out by x(t) up to time instant t. 'Orbit' refers to the totality of states that can be reached from  $x_0$ , with state space  $\mathcal{M}$  foliated into a union of such orbits (each  $\mathcal{M}_{x_0}$  labeled by a single point belonging to the set,  $x_0 = x(0)$  for example). Under time evolution a trajectory segment is mapped into another trajectory segment, but points within an orbit are only permuted; the orbit considered as a set is unchanged. Hence orbit is a *dynamically invariant* notion.

The central idea of ChaosBook is to decompose the complicated, ergodic, asymptotic  $t \to \infty$  dynamics into a hierarchy of compact *time-invariant* sets or compact orbits (equilibria, periodic orbits, invariant tori, ···).



**Figure 2.3:** A periodic point returns to the initial point after a finite time,  $x = f^{T_p}(x)$ . Periodic orbit p is the set of periodic points  $p = \mathcal{M}_p = \{x_1, x_2, \dots\}$  swept out by the trajectory of any one of them in the finite time  $T_p$ .

### 2.1.1 A classification of possible motions?

What kinds of orbits are there? This is a grand question, and there are many answers, the chapters to follow offering some. Here is the first attempt to classify all possible orbits:

stationary:  $f^t(x) = x$  for all t periodic:  $f^t(x) = f^{t+T_p}(x)$  for a given minimum period  $T_p$  aperiodic:  $f^t(x) \neq f^{t'}(x)$  for all  $t \neq t'$ .

A *periodic orbit* (or a *cycle*) p is the set of points  $\mathcal{M}_p \subset \mathcal{M}$  swept out by a trajectory that returns to the initial point in a finite time. We refer to a point on a periodic orbit as a *periodic point*, see figure 2.3. Periodic orbits form a very small subset of the state space, in the same sense that rational numbers are a set of zero measure on the unit interval.

chapter 5

Periodic orbits and equilibrium points are the simplest examples of 'non-wandering' invariant sets preserved by dynamics. Dynamics can also preserve higher-dimensional smooth compact invariant manifolds; most commonly encountered are the *M*-dimensional tori of Hamiltonian dynamics, with notion of periodic motion generalized to quasiperiodic (the superposition of *M* incommensurate frequencies) motion on a smooth torus, and families of solutions related by a continuous symmetry. Further examples are afforded by stable / unstable manifolds (a semi-infinite curve originating at an equilibrium along each stability eigenvector), and, the most mysterious of all invariant orbits, the infinite time ergodic orbits.

section 12.1

The ancients tried to make sense of all dynamics in terms of periodic motions, epicycles, integrable systems. The embarrassing truth is that for a generic dynamical systems almost all motions are aperiodic. So we refine the classification by dividing aperiodic motions into two subtypes: those that wander off, and those that keep coming back.

A point  $x \in \mathcal{M}$  is called a *wandering point*, if there exists an open neighborhood  $\mathcal{M}_0$  of x to which the trajectory never returns

$$f^t(x) \notin \mathcal{M}_0$$
 for all  $t > t_{\min}$ . (2.1)

In physics literature, the dynamics of such state is often referred to as transient.

Wandering points do not take part in the long-time dynamics, so your first task is to prune them from  $\mathcal{M}$  as well as you can. What remains envelops the set of the long-time trajectories, or the *non-wandering set*.

For times much longer than a typical 'turnover' time, it makes sense to relax the notion of exact periodicity, and replace it by the notion of *recurrence*. A point is *recurrent* or *non-wandering* if for any open neighborhood  $\mathcal{M}_0$  of x and any time  $t_{min}$  there exists a later time t, such that

$$f^t(x) \in \mathcal{M}_0. \tag{2.2}$$

In other words, the trajectory of a non-wandering point reenters the neighborhood  $\mathcal{M}_0$  infinitely often. We shall denote by  $\Omega$  the *non-wandering set* of f, i.e., the union of all the non-wandering points of  $\mathcal{M}$ . The set  $\Omega$ , the non-wandering set of f, is the key to understanding the long-time behavior of a dynamical system; all calculations undertaken here will be carried out on non-wandering sets.

So much about individual trajectories. What about clouds of initial points? If there exists a connected state space volume that maps into itself under forward evolution (and you can prove that by the method of Lyapunov functionals, or several other methods available in the literature), the flow is globally contracting onto a subset of  $\mathcal{M}$  which we shall refer to as the *attractor*. The attractor may be unique, or there can coexist any number of distinct attracting sets, each with its own *basin of attraction*, the set of all points that fall into the attractor under forward evolution. The attractor can be a fixed point (a *sink*), a periodic orbit (a *limit cycle*), aperiodic, or any combination of the above. The most interesting case is that of an aperiodic recurrent attractor, to which we shall refer loosely as a *strange attractor*. We say 'loosely', as will soon become apparent that diagnosing and proving existence of a genuine, card-carrying strange attractor is a highly nontrivial undertaking; it requires explaining notions like "transitive" and "chain-recurrent" that we will be ready to discuss only in sect. 14.1.

example 2.3

Conversely, if we can enclose the non-wandering set  $\Omega$  by a connected state space volume  $\mathcal{M}_0$  and then show that almost all points within  $\mathcal{M}_0$ , but not in  $\Omega$ , eventually exit  $\mathcal{M}_0$ , we refer to the non-wandering set  $\Omega$  as a *repeller*. An example of a repeller is not hard to come by-the pinball game of sect. 1.3 is a simple chaotic repeller.  $\Omega$ , the *non-wandering set* of f, is the union of all of the above, separately invariant sets: attracting/repelling fixed points, strange attractors, repellers, etc..

It would seem, having said that the periodic points are so exceptional that almost all non-wandering points are aperiodic, that we have given up the ancients' fixation on periodic motions. Nothing could be further from truth. As longer and longer cycles approximate more and more accurately finite segments of aperiodic trajectories, we shall establish control over non–wandering sets by defining them as the closure of the union of all periodic points.

Before we can work out an example of a non-wandering set and get a better grip on what chaotic motion might look like, we need to ponder flows in a little more depth.

## 2.2 Flows



Knowing the equations and knowing the solution are two different things. Far, far away.

A *flow* is a continuous-time dynamical system. The evolution rule  $f^t$  is a family of mappings of  $\mathcal{M} \to \mathcal{M}$  parameterized by  $t \in \mathbb{R}$ . Because t represents a time interval, any family of mappings that forms an evolution rule must satisfy:

exercise 2.2

- (a)  $f^0(x) = x$  (in 0 time there is no motion)
- (b)  $f^t(f^{t'}(x)) = f^{t+t'}(x)$  (the evolution law is the same at all times)
- (c) the mapping  $(x, t) \mapsto f^t(x)$  from  $\mathcal{M} \times \mathbb{R}$  into  $\mathcal{M}$  is continuous.

We shall often find it convenient to represent functional composition by 'o:' appendix H.1

$$f^{t+s} = f^t \circ f^s = f^t(f^s)$$
. (2.3)

The family of mappings  $f^t(x)$  thus forms a continuous (forward semi-) group. Why 'semi-'group? It may fail to form a group if the dynamics is not reversible, and the rule  $f^t(x)$  cannot be used to rerun the dynamics backwards in time, with negative t; with no reversibility, we cannot define the inverse  $f^{-t}(f^t(x)) = f^0(x) = x$ , in which case the family of mappings  $f^t(x)$  does not form a group. In exceedingly many situations of interest–for times beyond the Lyapunov time, for asymptotic attractors, for dissipative partial differential equations, for systems with noise, for non-invertible maps—the dynamics cannot be run backwards in time, hence, the circumspect emphasis on *semi*groups. On the other hand, there are many settings of physical interest, where dynamics is reversible (such as finite-dimensional Hamiltonian flows), and where the family of evolution maps  $f^t$  does form a group.

For infinitesimal times, flows can be defined by differential equations. We write a trajectory, a smooth curve embedded in the state space as

$$x(t+\tau) = f^{t+\tau}(x_0) = f(f(x_0, t), \tau)$$
(2.4)

and express the tangent to the curve at point x(t) as

exercise 2.3

$$\frac{dx}{d\tau}\Big|_{\tau=0} = \partial_{\tau} f(f(x_0, t), \tau)|_{\tau=0} = \dot{x}(t),$$
 (2.5)

the time derivative of the evolution rule, a vector evaluated at the point x(t). By considering all possible trajectories, we obtain the vector  $\dot{x}(t)$  at any point  $x \in \mathcal{M}$ . This *vector field* is a (generalized) velocity field:

remark 10.3

$$\dot{x}(t) = v(x). \tag{2.6}$$

Newton's laws, Lagrange's method, or Hamilton's method are all familiar procedures for obtaining a set of differential equations for the vector field v(x) that describes the evolution of a mechanical system. Equations of mechanics may appear different in form from (2.6), as they are often involve higher time derivatives, but an equation that is second or higher order in time can always be rewritten as a set of first order equations.

We are concerned here with a much larger world of general flows, mechanical or not, all defined by a time-independent vector field (2.6). At each point of the state space a vector indicates the local direction in which the trajectory evolves. The length of the vector |v(x)| is proportional to the speed at the point x, and the direction and length of v(x) changes from point to point. When the state space is a complicated manifold embedded in  $\mathbb{R}^d$ , one can no longer think of the vector field as being embedded in the state space. Instead, we have to imagine that each point x of state space has a different tangent plane  $T\mathcal{M}_x$  attached to it. The vector field lives in the union of all these tangent planes, a space called the *tangent bundle* 

$$\mathbf{T}\mathcal{M} = \bigcup_{x \in \mathcal{M}} T\mathcal{M}_x.$$

 $T\mathcal{M}_x$  is called a *fibre* at x, hence the whole thing is called the *fibre bundle*. Locally a fibre bundle looks like the product of two  $\mathbb{R}^d$  spaces. Relax: we'll do our best not to use such words again.

**Example 2.1 A 2-dimensional vector field** v(x): A simple example of a flow is afforded by the unforced Duffing system

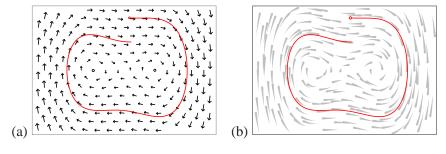
$$\dot{x}(t) = y(t) 
\dot{y}(t) = -0.15 y(t) + x(t) - x(t)^{3}$$
(2.7)

plotted in figure 2.4. The velocity vectors are drawn superimposed over the configuration coordinates (x(t), y(t)) of state space  $\mathcal{M}$ , but they belong to a different space, the tangent bundle  $T\mathcal{M}$ .

The instantaneous velocity vector v is tangent to the trajectory, except at the *equilibrium points*, where it vanishes.

$$If v(x_a) = 0, (2.8)$$

Figure 2.4: (a) The 2-dimensional vector field for the Duffing system (2.7), together with a short trajectory segment. (b) The flow lines. Each 'comet' represents the same time interval of a trajectory, starting at the tail and ending at the head. The longer the comet, the faster the flow in that region.



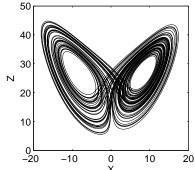


Figure 2.5: Lorenz "butterfly" strange attractor. (J. Halcrow)

 $x_q$  is also referred to as a stationary, fixed, critical, invariant, rest, stagnation point, zero of the vector field v, standing wave, stationary solution, or steady state. Our usage will be 'equilibrium' for a flow, 'fixed point' for a map. The trajectory remains forever stuck at  $x_q$ . Otherwise the trajectory passing through  $x_0$  at time t = 0 can be obtained by integrating the equations (2.6):

$$x(t) = f^{t}(x_{0}) = x_{0} + \int_{0}^{t} d\tau \, v(x(\tau)), \qquad x(0) = x_{0}.$$
 (2.9)

We shall consider here only *autonomous* flows, i.e., flows for which the velocity field  $v_i$  is stationary, not explicitly dependent on time. A non-autonomous system

$$\frac{dy}{d\tau} = w(y,\tau), \qquad (2.10)$$

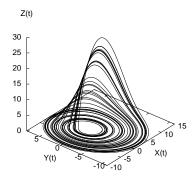
can always be converted into a system where time does not appear explicitly. exercise 2.4 To do so, extend ('suspend') state space to be (d + 1)-dimensional by defining  $x = \{y, \tau\}$ , with a stationary vector field

$$v(x) = \begin{bmatrix} w(y,\tau) \\ 1 \end{bmatrix}. \tag{2.11}$$

The new flow  $\dot{x} = v(x)$  is autonomous, and the trajectory  $y(\tau)$  can be read off x(t)by ignoring the last component of x.

### **Example 2.2 Lorenz strange attractor:** Edward Lorenz arrived at the equation

$$\dot{x} = v(x) = \begin{bmatrix} \dot{x} \\ \dot{y} \\ \dot{z} \end{bmatrix} = \begin{bmatrix} \sigma(y - x) \\ \rho x - y - xz \\ xy - bz \end{bmatrix}$$
 (2.12)



**Figure 2.6:** A trajectory of the Rössler flow at time t = 250. (G. Simon)

by a drastic simplification of the Rayleigh-Benard flow. Lorenz fixed  $\sigma=10$ , b=8/3, and varied the "Rayleigh number"  $\rho$ . For  $0<\rho<1$  the equilibrium  $EQ_0=(0,0,0)$  at the origin is attractive. At  $\rho=1$  it undergoes a pitchfork bifurcation into a pair of equilibria at

$$x_{EO_{1,2}} = (\pm \sqrt{b(\rho - 1)}, \pm \sqrt{b(\rho - 1)}, \rho - 1),$$
 (2.13)

We shall not explore the Lorenz flow dependence on the  $\rho$  parameter in what follows, but here is a brief synopsis: the  $EQ_0$  1-dimensional unstable manifold closes into a homoclinic orbit at  $\rho=13.56...$  Beyond that, an infinity of associated periodic orbits are generated, until  $\rho=24.74...$ , where  $EQ_{1,2}$  undergo a Hopf bifurcation.

All computations that follow will be performed for the Lorenz parameter choice  $\sigma=10, b=8/3, \rho=28$ . For these parameter values the long-time dynamics is confined to the strange attractor depicted in figure 2.5, and the positions of its equilibria are marked in figure 9.5. (continued in example 3.4)

**Example 2.3 Rössler strange attractor:** The Duffing flow of figure 2.4 is bit of a bore–every trajectory ends up in one of the two attractive equilibrium points. Let's construct a flow that does not die out, but exhibits a recurrent dynamics. Start with a harmonic oscillator

$$\dot{x} = -y, \qquad \dot{y} = x. \tag{2.14}$$

The solutions are  $re^{it}$ ,  $re^{-it}$ , and the whole x-y plane rotates with constant angular velocity  $\dot{\theta} = 1$ , period  $T = 2\pi$ . Now make the system unstable by adding

$$\dot{x} = -y, \qquad \dot{y} = x + ay, \qquad a > 0,$$
 (2.15)

or, in radial coordinates,  $\dot{r} = ar \sin^2 \theta$ ,  $\dot{\theta} = 1 + (a/2) \sin 2\theta$ . The plane is still rotating with the same average angular velocity, but trajectories are now spiraling out. Any flow in the plane either escapes, falls into an attracting equilibrium point, or converges to a limit cycle. Richer dynamics requires at least one more dimension. In order to prevent the trajectory from escaping to  $\infty$ , kick it into 3rd dimension when x reaches some value c by adding

$$\dot{z} = b + z(x - c), \qquad c > 0.$$
 (2.16)

As x crosses c, z shoots upwards exponentially,  $z \simeq e^{(x-c)t}$ . In order to bring it back, start decreasing x by modifying its equation to

$$\dot{x} = -y - z$$
.

Large z drives the trajectory toward x = 0; there the exponential contraction by  $e^{-ct}$  kicks in, and the trajectory drops back toward the x-y plane. This frequently studied example of an autonomous flow is called the Rössler flow

$$\dot{x} = -y - z$$
  
 $\dot{y} = x + ay$   
 $\dot{z} = b + z(x - c), \quad a = b = 0.2, \quad c = 5.7$  (2.17)

(for definitiveness, we fix the parameters a, b, c in what follows). The systemese 2.8 simple as they get—it would be linear, were it not for the sole bilinear term zx. Even for so 'simple' a system the nature of long-time solutions is far from obvious.

There are two repelling equilibrium points (2.8):

$$x_{\pm} = \left(\frac{1}{2} \pm \frac{1}{2} \sqrt{1 - 4ab/c^2}\right)(c, -c/a, c/a)$$

$$x_{-} \approx (ab/c, -b/c, b/c), \qquad x_{+} \approx (c, -c/a, c/a)$$

$$(x_{-}, y_{-}, z_{-}) = (0.0070, -0.0351, 0.0351)$$

$$(x_{+}, y_{+}, z_{+}) = (5.6929, -28.464, 28.464)$$
(2.18)

One is close to the origin by construction. The other, some distance away, exists because the equilibrium condition has a 2nd-order nonlinearity.

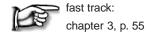
To see what solutions look like in general, we need to resort to numerical integration. A typical numerically integrated long-time trajectory is sketched in figure 2.6 (see also figure 11.10). Trajectories that start out sufficiently close to the origin seem to converge to a strange attractor. We say 'seem' as there exists no proof thatesenchise 17.1 an attractor is asymptotically aperiodic—it might well be that what we see is but a long transient on a way to an attractive periodic orbit. For now, accept that figure 2.6 and similar figures in what follows are examples of 'strange attractors.' (continued in exercise 2.8 and example 3.3) (R. Paškauskas)

The Rössler flow is the simplest flow which exhibits many of the key aspects of chaotic dynamics; we shall use it and the 3-pinball (see chapter 8) systems throughout ChaosBook to motivate introduction of Poincaré sections, return maps, symbolic dynamics, cycle expansions, and much else. Rössler flow is integrated in exercise 2.7, its equilibria are determined in exercise 2.8, its Poincaré sections constructed in exercise 3.1, and the corresponding return Poincaré map computed in exercise 3.2. Its volume contraction rate is computed in exercise 4.3, its topology investigated in exercise 4.4, the shortest Rössler flow cycles are computed and tabulated in exercise 13.10, and its Lyapunov exponents evaluated in exercise 17.4.

There are two profoundly different but mathematically equivalent ways to represent a given flow, the 'Lagrangian' and the 'Eulerian.' In Eulerian formulation the flow is defined by specifying (2.6), the velocity field v(x). In the Lagrangian formulation it is given by the finite time flow (2.9), i.e., the totality of trajectories

x(t). If we mark the trajectory x(t) by its initial point  $x_0$ , we are describing the flow in the Lagrangian coordinates. The Eulerian velocity v(x) at a fixed state space position x is equal to the Lagrangian velocity v(x(t)) of the trajectory point passing through x at the instant t. Because  $f^t$  is a single-valued function, any point on the trajectory can be used to label the trajectory. The transport of the velocity field  $v(x_0)$  at t=0 to its value at the current point  $x(t)=f^t(x_0)$  is a coordinate transformation from the Lagrangian coordinates to the Eulerian coordinates.

In numerical work we are given the equations of motion (the *local Eulerian* velocity tangent field v(x), but we care about the solutions of these equations (the global Lagrangian flow). Conversely, in experimental work we observe ensembles of Lagrangian trajectories from which we the extract the velocity field (in fluid dynamics this is achieved by particle image velocimetry (PIV)). Once an Eulerian velocity field has been specified or extracted from the observational data, it is straightforward to compute the Lagrangian trajectories, objects of great practical interest in studies of long time dynamics, mixing, and transport.



#### 2.3 **Computing trajectories**



On two occasions I have been asked [by members of Parliament], 'Pray, Mr. Babbage, if you put into the machine wrong figures, will the right answers come out?' I am not able rightly to apprehend the kind of confusion of ideas that could provoke such a question.

- Charles Babbage

You have not learned dynamics unless you know how to integrate numerically whatever dynamical equations you face. Sooner or later, you need to implement some finite time-step prescription for integration of the equations of motion (2.6). The simplest is the Euler integrator which advances the trajectory by  $\delta \tau \times$  velocity at each time step:

$$x_i \to x_i + v_i(x) \,\delta\tau \,. \tag{2.19}$$

This might suffice to get you started, but as soon as you need higher numerical accuracy, you will need something better. There are many excellent reference texts and computer programs that can help you learn how to solve differential equations numerically using sophisticated numerical tools, such as pseudo-spectral methods or implicit methods. If a 'sophisticated' integration routine takes days and gobbles up terabits of memory, you are using brain-damaged high level software. Try writing a few lines of your own Runge-Kutta code in some mundane everyday language. While you absolutely need to master the requisite numerical methods, exercise 2.7 this is neither the time nor the place to expound upon them; how you learn them is

exercise 2.6

your business. And if you have developed some nice routines for solving problems exercise 2.9 in this text or can point another student to some, let us know.

exercise 2.10

## Résumé

Chaotic dynamics with a low-dimensional attractor can be visualized as a succession of nearly periodic but unstable motions. In the same spirit, turbulence in spatially extended systems can be described in terms of recurrent spatiotemporal patterns. Pictorially, dynamics drives a given spatially extended system through a repertoire of unstable patterns; as we watch a turbulent system evolve, every so often we catch a glimpse of a familiar pattern. For any finite spatial resolution and finite time the system follows approximately a pattern belonging to a finite repertoire of possible patterns, and the long-term dynamics can be thought of as a walk through the space of such patterns. Recasting this image into mathematics is the subject of this book.

## Commentary

**Remark 2.1** 'State space' or 'phase space?' In this text we denote by the term *state* space the set of admissible states of a general d- or ∞-dimensional dynamical system, and reserve the term phase space to Hamiltonian 2D-dimensional state spaces, where D is the number of Hamiltonian degrees of freedom. If the state space is a continuous smooth manifold much of the literature [A.11, 2.9] refers to it as 'phase space,' but we find the control engineering usage sharper: in the state space (or 'time-domain') description of an autonomous physical system, the state of the system is represented as a vector within the 'state space,' space whose axes are the state variables, and the evolution of a state is given by differential equations which are first-order in time. Hopf [2.8] would refer to such a state as an 'instantaneous phase' of the system obeying a 'differential law of the phase motion'. The distinction made here is needed in a text where one treats both general dynamical systems and quantum-mechanical systems. The term 'phase' has a precise meaning in wave mechanics, quantum mechanics and dynamics of integrable systems at the heart of Hamilton's formulation of Newtonian mechanics, while 'state space' is more descriptive of the way the notion is used in the general theory of dynamical systems. Further confusion arises when prefix spatio- as in 'spatiotemporal' is used in reference to states extended in the (1, 2, or 3-dimensional) physical configuration space. They may exhibit spatial wave-like behaviors, but their *state space* is ∞-dimensional.

Much of the literature denotes the vector field in a first order differential equation (2.6) by f(x) or F(x) or even X(x), and its integral for time t by the 'time-t forward map'  $x(x_0, t) = \Phi(x_0, t)$  or  $\phi_t(x_0)$  or something else. As we shall treat here maps and flows on equal footing, and need to save Greek letters for matters quantum-mechanical, we reserve the notation f(x) for maps such as (2.9), and refer to a state space velocity vector field as v(x). We come to regret this choice very far into the text, only by the time we delve into Navier-Stokes equations.

**Remark 2.2** Rössler and Duffing flows. The Duffing system (2.7) arises in the study of electronic circuits [2.1]. The Rössler flow (2.17) is the simplest flow which

exhibits many of the key aspects of chaotic dynamics. It was introduced in ref. [2.2] as a set of equations describing no particular physical system, but capturing the essence of Lorenz chaos in a simplest imaginable smooth flow. Otto Rössler, a man of classical education, was inspired in this quest by that rarely cited grandfather of chaos, Anaxagoras (456 B.C.). This, and references to earlier work can be found in refs. [2.3, 2.4, 2.5]. We recommend in particular the inimitable Abraham and Shaw illustrated classic [2.6] for its beautiful sketches of the Rössler and many other flows. Timothy Jones [2.7] has a number of interesting simulations on a Drexel website.

Remark 2.3 Lorenz equation. The Lorenz equation (2.12) is the most celebrated early illustration of "deterministic chaos" [2.9] (but not the first - the honor goes to Dame Cartwright [2.10]). Lorenz's paper, which can be found in reprint collections refs. [2.11, 2.12], is a pleasure to read, and is still one of the best introductions to the physics motivating such models. For a geophysics derivation, see Rothman course notes [2.13]. The equations, a set of ODEs in  $\mathbb{R}^3$ , exhibit strange attractors. W. Tucker [2.14, 2.15, 2.16] has proven rigorously via interval arithmetic that the Lorenz attractor is strange for the original parameters (no stable orbits), and has a long stable periodic orbit for the slightly different parameters. In contrast to the hyperbolic strange attractors such as the weakly perturbed cat map, the Lorenz attractor is structurally unstable. Frøyland [2.17] has a nice brief discussion of Lorenz flow. Frøyland and Alfsen [2.18] plot many periodic and heteroclinic orbits of the Lorenz flow; some of the symmetric ones are included in ref. [2.17]. Guckenheimer-Williams [2.19] and Afraimovich-Bykov-Shilnikov [2.20] offer in-depth discussion of the Lorenz equation. The most detailed study of the Lorenz equation was undertaken by Sparrow [2.21]. For a physical interpretation of  $\rho$  as "Rayleigh number." see Jackson [2.22] and Seydel [2.23]. Lorenz truncation to 3 modes is so drastic that the model bears no relation to the geophysical hydrodynamics problem that motivated it. For a detailed pictures of Lorenz invariant manifolds consult Vol II of Jackson [2.22]. Lorenz attractor is a very thin fractal – as we saw, stable manifold thickness is of order 10<sup>-4</sup> – whose fractal structure has been accurately resolved by D. Viswanath [2.24, 2.25]. If you wander what analytic function theory has to say about Lorenz, check ref. [2.26]. Refs. [2.27, 2.28] might also be of interest. (continued in remark 9.2)

**Remark 2.4** Diagnosing chaos. In sect. 1.3.1 we have stated that a deterministic system exhibits 'chaos' if its trajectories are locally unstable (positive Lyapunov exponent) and globally mixing (positive entropy). In sect. 17.4 we shall define Lyapunov exponents, and discuss their evaluation, but already at this point it would be handy to have a few quick numerical methods to diagnose chaotic dynamics. Laskar's *frequency analysis* method [2.29] is useful for extracting quasi-periodic and weakly chaotic regions of state space in Hamiltonian dynamics with many degrees of freedom. For pointers to other numerical methods, see ref. [2.30].

**Remark 2.5** Dynamical systems software: J.D. Meiss [2.31] has maintained for many years *Sci.nonlinear FAQ* which is now in part superseded by the SIAM Dynamical Systems website www.dynamicalsystems.org. The website glossary contains most of Meiss's FAQ plus new ones, and a up-to-date software list [2.32], with links to DSTool, xpp, AUTO, etc.. Springer on-line *Encyclopaedia of Mathematics* maintains links to dynamical systems software packages on eom.springer.de/D/d130210.htm. Kuznetsov [1.14]

Appendix D.9 gives an exhaustive overview of software available in 2004. (see also remark 12.1)

EXERCISES 51

The exercises that you should do have <u>underlined titles</u>. The rest (smaller type) are optional. Difficult problems are marked by any number of \*\*\* stars.

### **Exercises**

2.1. **Trajectories do not intersect.** A trajectory in the state space  $\mathcal{M}$  is the set of points one gets by evolving  $x \in \mathcal{M}$  forwards and backwards in time:

$$C_x = \{ y \in \mathcal{M} : f^t(x) = y \text{ for } t \in \mathbb{R} \}.$$

Show that if two trajectories intersect, then they are the same curve.

2.2. **Evolution as a group.** The trajectory evolution  $f^t$  is a one-parameter semigroup, where (2.3)

$$f^{t+s} = f^t \circ f^s \,.$$

Show that it is a commutative semigroup.

In this case, the commutative character of the semigroup of evolution functions comes from the commutative character of the time parameter under addition. Can you think of any other semigroup replacing time?

- 2.3. Almost ODE's.
  - (a) Consider the point x on  $\mathbb{R}$  evolving according  $\dot{x} = e^{\dot{x}}$ . Is this an ordinary differential equation?
  - (b) Is  $\dot{x} = x(x(t))$  an ordinary differential equation?
  - (c) What about  $\dot{x} = x(t+1)$ ?
- 2.4. All equilibrium points are fixed points. Show that a point of a vector field v where the velocity is zero is a fixed point of the dynamics  $f^t$ .
- 2.5. **Gradient systems.** Gradient systems (or 'potential problems') are a simple class of dynamical systems for which the velocity field is given by the gradient of an auxiliary function, the 'potential'  $\phi$

$$\dot{x} = -\nabla \phi(x)$$

where  $x \in \mathbb{R}^d$ , and  $\phi$  is a function from that space to the reals  $\mathbb{R}$ .

- (a) Show that the velocity of the particle is in the direction of most rapid decrease of the function  $\phi$ .
- (b) Show that all extrema of  $\phi$  are fixed points of the flow.

- (c) Show that it takes an infinite amount of time for the system to reach an equilibrium point.
- (d) Show that there are no periodic orbits in gradient systems.
- 2.6. Runge-Kutta integration. Implement the fourthorder Runge-Kutta integration formula (see, for example, ref. [2.33]) for  $\dot{x} = v(x)$ :

$$x_{n+1} = x_n + \frac{k_1}{6} + \frac{k_2}{3} + \frac{k_3}{3} + \frac{k_4}{6} + O(\delta \tau^5)$$

$$k_1 = \delta \tau v(x_n), \quad k_2 = \delta \tau v(x_n + k_1/2)$$

$$k_3 = \delta \tau v(x_n + k_2/2)$$

$$k_4 = \delta \tau v(x_n + k_3).$$

If you already know your Runge-Kutta, program what you believe to be a better numerical integration routine, and explain what is better about it.

- 2.7. **Rössler flow.** Use the result of exercise 2.6 or some other integration routine to integrate numerically the Rössler flow (2.17). Does the result look like a 'strange attractor'?
- 2.8. Equilibria of the Rössler flow.
  - (a) Find all equilibrium points  $(x_q, y_q, z_q)$  of the Rössler system (2.17). How many are there?
  - (b) Assume that b = a. As we shall see, some surprisingly large, and surprisingly small numbers arise in this system. In order to understand their size, introduce parameters

$$\epsilon = a/c \,, \ D = 1 - 4\epsilon^2 \,, \ p^{\pm} = (1 \pm \sqrt{D})/2 \,.$$

Express all the equilibria in terms of  $(c, \epsilon, D, p^{\pm})$ , expand to the first order in  $\epsilon$ , and evaluate for a=b=0.2, c=5.7 in (2.17). In the case studied  $\epsilon\approx0.03$ , so these estimates are quite accurate. (continued in exercise 3.1)

(Rytis Paškauskas)

2.9. Can you integrate me? Integrating equations numerically is not for the faint of heart. It is not always possible to establish that a set of nonlinear ordinary

REFERENCES 52

differential equations has a solution for all times and there are many cases were the solution only exists for a limited time interval, as, for example, for the equation  $\dot{x} = x^2$ , x(0) = 1.

(a) For what times do solutions of

$$\dot{x} = x(x(t))$$

exist? Do you need a numerical routine to answer this question?

- (b) Let's test the integrator you wrote in exercise 2.6. The equation  $\ddot{x} = -x$  with initial conditions x(0) = 2 and  $\dot{x} = 0$  has as solution  $x(t) = e^{-t}(1 + e^{2t})$ . Can your integrator reproduce this solution for the interval  $t \in [0, 10]$ ? Check you solution by plotting the error as compared to the exact result.
- (c) Now we will try something a little harder. The equation is going to be third order

$$\ddot{x} + 0.6\ddot{x} + \dot{x} - |x| + 1 = 0$$

which can be checked–numerically–to be chaotic. As initial conditions we will always use  $\ddot{x}(0) = \dot{x}(0) = x(0) = 0$ . Can you reproduce the result x(12) = 0.8462071873 (all digits are significant)? Even though the equation being integrated is chaotic, the time intervals are not long enough for the exponential separation of trajectories to be noticeable (the exponential growth factor is  $\approx 2.4$ ).

- (d) Determine the time interval for which the solution of  $\dot{x} = x^2$ , x(0) = 1 exists.
- 2.10. Classical collinear helium dynamics. In order to apply periodic orbit theory to quantization of helium we

shall need to compute classical periodic orbits of the helium system. In this exercise we commence their evaluation for the collinear helium atom (7.8)

$$H = \frac{1}{2}p_1^2 + \frac{1}{2}p_2^2 - \frac{Z}{r_1} - \frac{Z}{r_2} + \frac{1}{r_1 + r_2}.$$

The nuclear charge for helium is Z=2. Colinear helium has only 3 degrees of freedom and the dynamics can be visualized as a motion in the  $(r_1, r_2)$ ,  $r_i \ge 0$  quadrant. In  $(r_1, r_2)$ -coordinates the potential is singular for  $r_i \to 0$  nucleus-electron collisions. These 2-body collisions can be regularized by rescaling the coordinates, with details given in sect. 6.3. In the transformed coordinates  $(x_1, x_2, p_1, p_2)$  the Hamiltonian equations of motion take the form

$$\dot{P}_{1} = 2Q_{1} \left[ 2 - \frac{P_{2}^{2}}{8} - Q_{2}^{2} (1 + \frac{Q_{2}^{2}}{R^{4}}) \right] 
\dot{P}_{2} = 2Q_{2} \left[ 2 - \frac{P_{1}^{2}}{8} - Q_{1}^{2} (1 + \frac{Q_{1}^{2}}{R^{4}}) \right] 
\dot{Q}_{1} = \frac{1}{4} P_{1} Q_{2}^{2}, \quad \dot{Q}_{2} = \frac{1}{4} P_{2} Q_{1}^{2}.$$
(2.20)

where  $R = (Q_1^2 + Q_2^2)^{1/2}$ .

(a) Integrate the equations of motion by the fourth order Runge-Kutta computer routine of exercise 2.6 (or whatever integration routine you like). A convenient way to visualize the 3-dimensional state space orbit is by projecting it onto the 2-dimensional  $(r_1(t), r_2(t))$  plane. (continued in exercise 3.4)

(Gregor Tanner, Per Rosenqvist)

## References

- [2.1] G. Duffing, Erzwungene Schwingungen bei veränderlicher Eigenfrequenz (Vieweg. Braunschweig 1918).
- [2.2] O. Rössler, "An equation for continuous chaos," *Phys. Lett.* **57A**, 397 (1976).
- [2.3] J. Peinke, J. Parisi, O. E. Rössler, and R. Stoop, *Encounter with Chaos. Self-Organized Hierarchical Complexity in Semiconductor Experiments* (Springer, Berlin 1992).
- [2.4] R. Gilmore and M. Lefranc, *The Topology of Chaos* (Wiley, New York 2002).

References 53

[2.5] J. M. T. Thompson and H. B. Stewart, *Nonlinear Dynamics and Chaos* (Wiley, New York 2002).

- [2.6] R. H. Abraham, C. D. Shaw, *Dynamics–The Geometry of Behavior* (Addison-Wesley, Redwood, Ca, 1992).
- [2.7] T. Jones, *Symmetry of Chaos Animations*, lagrange.physics.drexel.edu/flash.
- [2.8] E. Hopf, Statistical hydromechanics and functional calculus, J. Rat. Mech. Anal. 1, 87 (1952).
- [2.9] E. N. Lorenz, "Deterministic nonperiodic flow," J. Atmos. Sci. 20, 130 (1963).
- [2.10] M. L. Cartwright and J. E. Littlewood, "On nonlinear differential equations of the second order," *J. London Math. Soc.* **20**, 180 (1945).
- [2.11] P. Cvitanović, ed., Universality in Chaos, (Adam Hilger, Bristol 1989).
- [2.12] Bai-Lin Hao, Chaos II (World Scientific, Singapore 1990).
- [2.13] D. Rothman, Nonlinear Dynamics I: Chaos (MIT OpenCourseWare 2006).
- [2.14] W. Tucker, "The Lorenz attractor exists," *C. R. Acad. Sci. Paris Sér. I Math* **328**, 1197 (1999).
- [2.15] W. Tucker, "A rigorous ODE solver and Smale's 14th problem," *Found. Comput. Math.* **2**, 53 (2002).
- [2.16] M. Viana, "What's new on Lorenz strange attractors?" *Math. Intelligencer* **22**, 6 (2000).
- [2.17] J. Frøyland, Chaos and coherence (Inst. of Phys. Publ., Bristol 1992).
- [2.18] J. Frøyland and K. H. Alfsen, "Lyapunov-exponent spectra for the Lorenz model," *Phys. Rev. A* **29**, 2928 (1984).
- [2.19] J. Guckenheimer and R. Williams, "Structural stability of the Lorenz attractor," *Publ. Math. IHES* **50**, 55 (1979).
- [2.20] V. S. Afraimovich, B. B. Bykov, and L. P. Shilnikov, "On the appearence and the structure of the Lorenz attractor," *Dokl. Akad. Nauk SSSR* **234**, 336 (1987).
- [2.21] C. Sparrow, *The Lorenz Equations: Bifurcations, Chaos, and Strange Attractors* (Springer-Verlag, Berlin 1982).
- [2.22] E. A. Jackson, *Perspectives of nonlinear dynamics: Vol. 1 and 2* (Cambridge Univ. Press, Cambridge 1989).
- [2.23] R. Seydel, From equilibrium to chaos: Practical bifurcation and stability analysis (Elsevier, New York 1988).

References 54

[2.24] D. Viswanath, "Symbolic dynamics and periodic orbits of the Lorenz attractor," *Nonlinearity* **16**, 1035 (2003).

- [2.25] D. Viswanath, "The fractal property of the Lorenz attractor," *Physica D* **190**, 115 (2004).
- [2.26] D. Viswanath and S. Şahutoğlu, "Complex singularities and the Lorenz attractor," *SIAM Review* (2009); arXiv:0901.4968.
- [2.27] P. Manneville and Y. Pomeau, "Different Ways to Turbulence in Dissipative Systems," *Physica D* 1, 219 (1980).
- [2.28] J. B. Laughlin and P. C. Martin, "Transition to Turbulence of a Statically Stressed Fluid," *Phys. Rev. Lett.* **33**, 1189 (1974).
- [2.29] J. Laskar, "The chaotic behaviour of the solar system: A numerical estimate of the size of the chaotic zones," *Icarus* **88**, 266 (1990).
- [2.30] C. Skokos, "Alignment indices: a new, simple method for determining the ordered or chaotic nature of orbits," *J. Phys* A **34**, 10029 (2001).
- [2.31] J. D. Meiss, *Sci.nonlinear FAQ, Computational Resources*, amath.colorado.edu/faculty/jdm/faq.html.
- [2.32] DSWeb Dynamical Systems Software, www.dynamicalsystems.org.
- [2.33] W. H. Press, B. P. Flannery, S.A. Teukolsky and W.T. Vetterling, *Numerical Recipes* (Cambridge Univ. Press, 1986).